



Pedestrian Environment Data Scan

## **Observers Training**



Tracy McMillan Modified from: Kelly J. Clifton, PhD Andréa D. Livi





# Section D: Walking/Cycling Environment

#### Roadway/Path Lighting

- Road-oriented Lighting
- Pedestrian Scale Lighting
- Other Lighting
- No Lighting



#### Road-oriented lighting



#### Pedestrian-scale lighting





#### **Amenities**

- Garbage Cans
- Bench
- Water Fountain
- Street Vendor/Vending Machine
- None







#### Presence of Wayfinding Aids

- No
- Yes







#### Number of Trees Shading Walking Area

- None or Very Few
- Some
- Many/Dense



#### Q28 - Number of Trees: None or Very Few






#### Q28 - Number of Trees: Some





# Q28 - Number of Trees: Many/Dense





#### Degree of Enclosure

- Little or No Enclosure
- Some Enclosure
- High Enclosure



#### Q29 - Degree of Enclosure: Little or none





## Q29 - Degree of Enclosure: Some enclosure





# Q29 - Degree of Enclosure: High Enclosure






#### Powerlines Along Segment

- Low Voltage/Distribution Line
- High Voltage/Transmission Line
- None



## Q30 - Powerlines Along Segment: High Voltage Low Voltage





- Overall Cleanliness and Building Maintenance
- Poor (much litter/graffiti/broken facilities)
- Fair (few litter/graffiti/broken facilities)
- Good (no or almost no litter/graffiti/broken facilities)



# Q31 - Cleanliness: Poor









# Q31 - Cleanliness: Fair





## Q31 - Cleanliness Good







#### Articulation

- No buildings
- Little or No Articulation
- Some Articulation
- High Articulation



#### Q32 - Building Articulation: Little or No Articulation






# Q32 - Building Articulation: Some Articulation





# Q32 - Building Articulation: Highly Articulated





#### Building Setbacks from Sidewalk

- No sidewalk
- At Edge of Sidewalk
- Within 20 feet of Sidewalk
- More than 20 feet from Sidewalk



#### Q33 - Building Setback: At Edge of Sidewalk





# Q33 - Building Setback: Within 20 Feet of Sidewalk





## Q33 - Building Setback: More than 20 Feet from Sidewalk





#### **Building Height**

- No buildings
- 1 story
- 2-5 stories
- > 5 stories



# Q34 - Building Height: 1 story





# Q34 - Building Height: 2-5 stories





## Q34 - Building Height: > 5 stories





#### Bus Stops

- Bus Stop with Shelter
- Bus Stop with Bench
- Bus Stop with Sign Only
- None



#### Q35 - Transit Facilities: Shelter





#### Q35 - Transit Facilities: Bus stop with bench





#### Q35 - Transit Facilities: Bus stop with sign only







# Section SA: Subjective Assessment

#### Scale

- 1 = Strongly Agree
- 2 = Agree
- 3 = Disagree
- 4 = Strongly Disagree



## **Subjective Questions**

- Segment is Attractive for Walking
- Segment is Attractive for Cycling
- Segment is Safe for Walking
- Segment is Safe for Cycling

